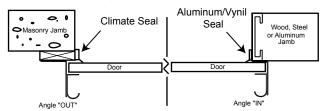
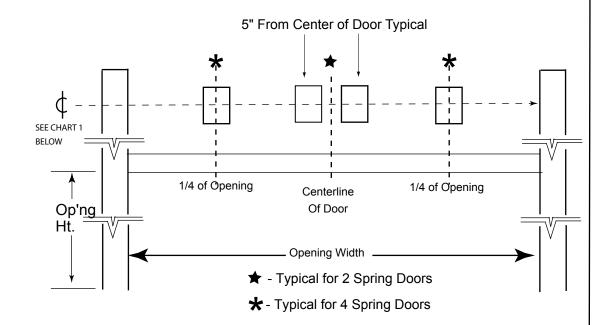
JAMB PREPARATION:



SIDEROOM REQUIREMENTS 2" TRACK					
WOOD JAMBS	STEEL JAMBS MASONRY JAMBS				
4-1/2"	5"	" 5"			
3" TRACK					
WOOD JAMBS	STEEL JAMBS	MASONRY JAMBS			
5"	5-1/2"	5-1/2"			

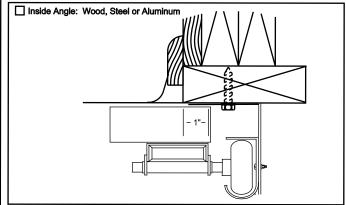
(1)	Drum	Lift	Bearing Plate	Center of Shaft		
	400-12 5250-18 800-32 400-54	Standard	3-3/8"	Door Height + 13-1/2"		
		Standard	4-3/8"	Door Height + 13-1/2"		
		Standard	5"	Door Height + 13-1/2"		
\wedge		High Lift	4-3/8"	True Highlift + 5-1/2"		
$(\mid \Box$	5250-54	High Lift	4-3/8"	True Highlift + 5-1/2"		
\Box	5750-120	High Lift	5"	True Highlift + 5-1/2"		
'□	6375-164	High Lift	6"	True Highlift + 5-1/2"		
	850-11	Vertical Lift	5"	Door Height x 2 + 12"		
	1100-18	Vertical Lift	6"	Door Height x 2 + 12"		
	Based on Typical Installations 3" Track					

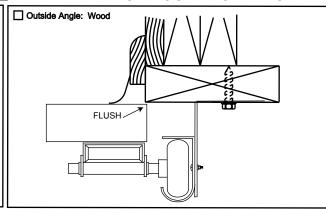


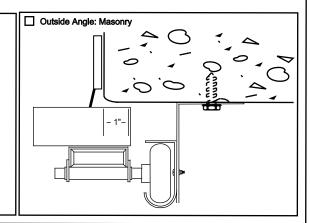
TRACK MOUNTING TYPES

TRACK SIZE:

SIDE ROOM:







**_	CUST:
* American	JOB #:
garage door supply inc.	ARCH:
1-800-233-1487	CONT:

	JAMB MATERIAL:	
	OPENING SIZE:'"W x'"H	
	DOOR SIZE: ' "W y ' "H	
	DOOR SIZE:'"W x'"H	

	TRACK MOUNTING TYPE:	Jamb Detail		
_		DATE:		
		BID#:		
_	WEATHER SEAL:	DAGE	of	